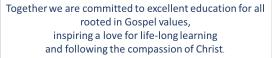




Aims & Objectives of our visit:

- 1. To start our summer term transition to Hagley
- 2. To collectively share Our School Prayer
- 3. To consider what equipment we would need to bring to school
- 4. To think more carefully about what we would need for specific days / lessons
- 5. To reflect on what our School Prayer means











Hi again Year 6,

Last week letters were sent home introducing our Hagley Virtual Induction Programme and introducing you to the Senior Leadership and Transition Team.

We have been busy liaising with our primary colleagues regarding transition and although transition and induction cannot run as hoped we are excited about our Virtual Induction Programme.

We have been busy this week filming our Virtual Intake Evening – all very new to us – but here you will get the chance to listen to & watch some presentations from our Principal and Mr Miastowski as well as introductions to key staff, including the our Year 7 tutor team.

We will continue with the weekly summer transition sessions and hope that they have helped you to get to know more about life at Hagley.

Keep a look out on our website for the section for Year 6 transition, as lots more information, activities and projects are to come... Keep those sunflower pictures coming in also.



Mrs Imrie, Mr Miastowski & Mrs O'Loughlin

Semper Fidelis – "Always faithful"

In Jesus we live learn and serve







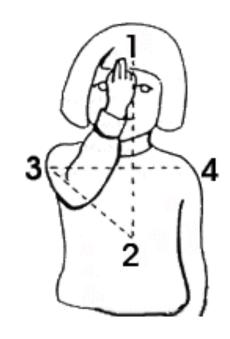
Teacher:

As followers of Jesus Christ, we are united to his passion, death and resurrection, which give us hope of eternal life.

As we cross ourselves, let us say together:

Everyone:

In the name of the Father, and of the Son, and of the Holy Spirit. Amen.











Our School Prayer

Saint Nicholas Owen,
make this school a safe refuge;
inspire in us a love God and a love of our neighbour.
guide us in our work and play,
that we may always be faithful to Christ, our Lord.
Amen











Activity 1:

What general equipment do I need EACH day?

At high school you have to be a lot more organised for EACH day. What things do you think you need to have in:

- a. Your pencil case?
 - b. Your bag?















Activity 1:

What general equipment do I need EACH day?

How did you do? Here are some of the things that will need



- Black / blue pen(s)
- Pencil(s)
- Red pen:- when asked to make corrections or add to your work
- Ruler
- Rubber
- Colours
- Scientific calculator
- Protractor



Standard daily equipment:

- Pencil case
- Reading book
- Student Organiser
- Books for each lesson
- Homework due
- Lunch &/or snack
- Drink
- Train/bus pass

AND...

• Specific things for each day e.g Pe kit









How do I organise myself for each day?

- With so many different lessons and a 2 week timetable, there is a lot more responsibility on you being organised and bringing the right equipment for each day.
- Not having the right equipment could lead to a negative behaviour point!



- You will have different books for each subject and unlike in primary school where they are kept in school with your teacher, YOU are responsible for them. The teacher will only usually collect them in for marking.
- Some lessons will also require specialist equipment, e.g PE kit for Games.
- In the next couple of activities we are going to break this down and look at how you can prepare to be organised for each day.
- TOP TIP:

PACK YOUR BAG YOURSELF THE NIGHT BEFORE!

	AMon	ATue	AWed	AThu	AFri
AM	Tutor Support Mrs R K Winter English DG1	Tutor Support Mrs R K Winten English DG1	Tutor Support Mrs R K Winten English DG1		Tutor Support Mrs R K Winter English DG1
1	French	Tutor Support	Tech Mater	Computing	Games
	Mr P J Neenan	Mrs R K Winten	Mr D Goddard	Mrs V J Jones	Mr G J Barratt
	French FG1	English DG1	D&T L3	A Block AS2	Gvm Ch. M
2	Mathematic	Geography	French	English	Tech Mater
	Mrs J Chaoman	Mr J Bavliffe	Mr P J Neenan	Miss B Amott	Mr D Goddard
	Maths DF7	Geog K l	French FG1	English DG8	D&T L3
3	History	Mathematic	Mathematic	Science	English
	Mrs L F Imrie	Mrs J Chaoman	Mrs J Chaoman	Mr J D Langford	Miss B Amott
	History DF4	Maths DF7	Maths DF7	F Lab 6	English DG8
4	English	Religious	English	French	History
	Miss B Amott	Mr R J Wood	Miss A Crosby	Mr P J Neenan	Mr A P Trickett

	BMon	BTue	BWed	BThu	BFri
AM	Tutor Support	Tutor Support	Tutor Support	Tutor Support	Tutor Support
	Mrs R K Winter	Mrs R K Winten	Mrs R.K. Winten	Mrs R K Winten	Mrs R K Winter
	English DG1	English DG1	English DG1	English DG1	English DG1
1	Mathematic	Tutor Support	Computing	Tech Mater	Games
	Mrs J Chaoman	Mrs R K Winten	Mrs V J Jones	Mr D Goddard	Mr G J Barratt
	Maths DF7	English DG1	A Block AS2	D&T L3	Gvm Ch. M
2	History	Music	Science	Games	Mathematic
	Mrs L F Imrie	Mr C Yates	Mr J D Langford	Mr M Behan	Mrs J Chapman
	History DF3	Music C2	G Lab 3	Gvm Ch. M	Maths DF7
3	Religious	English	Relizious	French	Geography
	Mr R J Wood	Miss A Crosby	Mr R J Wood	Mr P J Neenan	Mr J Bavliffe
	RE IG1	English DG5	RE IG1	French FG l	Geog K l
4	Geography	Relizious	Art	Art	Science
	Mr J Bavliffe	Mr R J Wood	Mrs N E Stott	Mrs N E Stott	Mr B Bostock
	Geog K l	RE IG1	Art H1	Art H1	G Lab 2



In Jesus we live learn and serve







Activity 2:

A Sample day: what equipment do I need?

For each of these days what would you need to bring to school?

AWed	
Tutor Support Mrs R K Winten English DO1	
Tech Mater Mr D Goddard D&T L3	
French Mr P J Neenan French FO 1	
Mathematic Mrs J Chapman Maths DF?	
English Miss A Crosby English DO5	

BThu
Tutor Support Mr A J Sommerville RE IG3
History Mrs L F Imrie History DF3
Games Mrs M L Pedersen SpH Ch. F
Art Mrs M M O'Loughlin Art GF4
French Miss M P Mugnier French FG4

BWed	
Tutor Support Mr A J Sommerville RE IG3	
English Miss A Crosby English DG5	
Food & Nutrition Mrs S Hudson Food Tech GF1	
Science Mrs N J Lloyd G Lab 1	
French Miss M P Mugnier French FG4	



In Jesus we live learn and serve







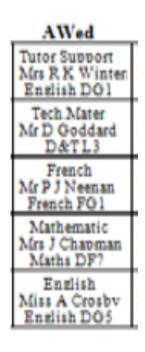
Activity 2:

A Sample day: what equipment do I need?

How did you do? Here are some of the things that will need

Standard daily equipment:

- Pencil case
- Reading book
- Student Organiser
- Books for each lesson
- Homework due
- Lunch &/or snack
- Drink
- Train/bus pass



AND... specific things for each day:

- Technology apron (we will do a session on uniform another time)
- French book
- Maths book
- English book











Activity 2:

A Sample day: what equipment do I need?

How did you do? Here are some of the things that will need

Standard daily equipment:

- Pencil case
- Reading book
- Student Organiser
- Books for each lesson
- Homework due
- Lunch &/or snack
- Drink
- Train/bus pass

BWed	
Tutor Support Mr A J Sommerville RE IG3	
English Miss A Crosby English DG5	
Food & Nutrition Mrs S Hudson Food Tech GF1	
Science Mrs N J Lloyd G Lab 1	
French Miss M P Mugnier French FG4	

AND... specific things for each day:

- English book
- Food Technology apron (we will do a session on uniform another time)
- Science
- French book











Activity 2:

A Sample day: what equipment do I need?

How did you do? Here are some of the things that will need

Standard daily equipment:

- Pencil case
- Reading book
- Student Organiser
- Books for each lesson
- Homework due
- Lunch &/or snack
- Drink
- Train/bus pass

BThu
Tutor Support Mr A J Sommerville RE IG3
History Mrs L F Imrie History DF3
Games Mrs M L Pedersen SpH Ch. F
Art Mrs M M O'Loughlin Art GF4
French Miss M P Mugnier French FG4

AND... specific things for each day:

- History book
- Pe kit (in your 1st lesson what you need specifically will be explained but also we will look at this in the session on uniform)
- French book









Activity 3:

Our School Prayer

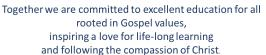
In our 1st Virtual Induction Video Mr Miastowski challenged you to learn our School Prayer and we have shared this in each of our Weekly Summer Transition Sessions.

But have you actually reflected on what it means? We would really like you to reflect on this.

- 1. Who was St Nicholas Owen & how can his work be linked to the idea of a safe refuge?
 - 2. What does each line mean?

Our School Prayer is shared again on our next slide. If you wish to annotate this with your thoughts please do. You may even wish to share your ideas with your teacher and they are welcome to send to us.











Our School Prayer

Saint Nicholas Owen,

make this school a safe refuge;

inspire in us a love God and a love of our neighbour.

guide us in our work and play,

that we may always be faithful to Christ, our Lord.

Amen



In Jesus we live learn and serve







Thank you again Year 6,

- We hope that you have enjoyed the 3rd of our transition activities. We have lots more to come where we will be looking at:
 - Our Virtual Intake Evening / video
 - More activities to help find your way around
 - Key places
 - Who is there to help you
 - A taste of a typical school day and what is on offer
 - Our expectations & ethos
 - Classcharts rewards and sanctions

Is there anything else you would like to know? Perhaps you could jot it down... let us know.

Mrs Imrie, Mr Miastowski & Mrs O'Loughlin



In Jesus we live learn and serve

